

Please find todays learning tasks below.

The table below explains the tasks and you will find the resources underneath.



YOU DO NOT PRINT PAGES use your homework OR doodle book for writing, drawing and recording activities detailed below.

Year group: Reception		Date: Monday 11th May 2020	
	Challenge 1	Challenge 2	Challenge 3
English	I hope you enjoyed the Peter Pan story yesterday.		
PETERPAN	Think about your favourite part of the story and create some puppets to tell the story. I have attached some pictures below to help you to think what they look like. You could always draw your favourite part of the story. I like it when the children are flying through the air with the dark blue sky and bright moon. If you draw a nice picture write something about it to describe what is happening.		
Maths	Challenge 1	Challenge 2	Challenge 3
	Yesterday you thought about sequencing events. Have a look at the Peter Pan number ordering to 10. He has some numbers missing. Can you fill in the gaps? Remember to use your Tentown login to help you when forming your numbers correctly.	Yesterday you thought about sequencing events. Have a look at the Peter Pan number ordering to 20. He has some numbers missing. Can you fill in the gaps? Remember to use your Tentown login to help you when forming your numbers correctly.	Look at the sheet below. Can you order each set of numbers from the smallest number to the biggest number.
Phonics/ Reading	Can you make a paper chain of tricky words. Look below at challenge 1 tricky words and practise writing the words correctly on strips of paper then join them together to make a chain.	Can you make a paper chain of tricky words. Look below at challenge 2 tricky words and practise writing the words correctly on strips of paper then join them together to make a chain.	Can you make a paper chain of tricky words. Look below at challenge 3 tricky words and practise writing the words correctly on strips of paper then join them together to make a chain.
Expressive Arts & Design	In Peter Pan it talks about his shadow. Have a look at the ideas below for creating shadows indoor and outdoor. Draw around shadows, colour them in, make shadow puppets, take pictures of different shadows, use objects to create shadows		

Maths challenge 1








































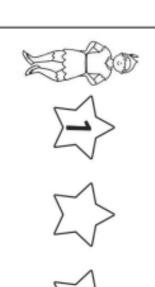



































Maths challenge 2










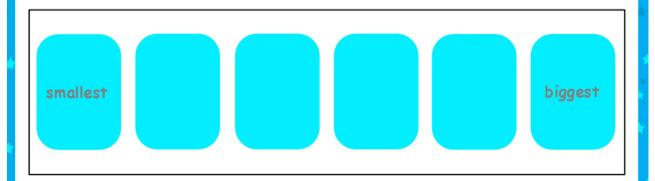
Peter Pan: Missing Number Activity Sheet 1-20

Order the numbers from the smallest to the biggest.



15 2 19 5 8 12

Order the numbers from the smallest to the biggest.

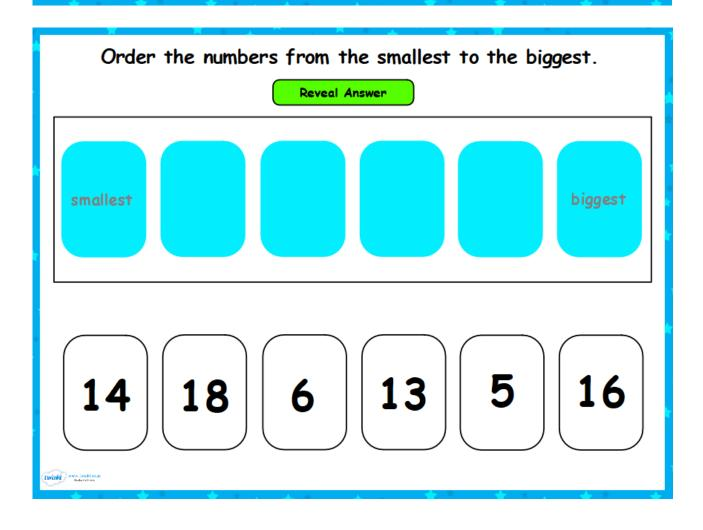


15 3 20 4 5 11

twintd everteistane

Order the numbers from the smallest to the biggest.

| Smallest | biggest |
| 19 | 18 | 7 | 2 | 11 | 8 |



Jumbled Up!

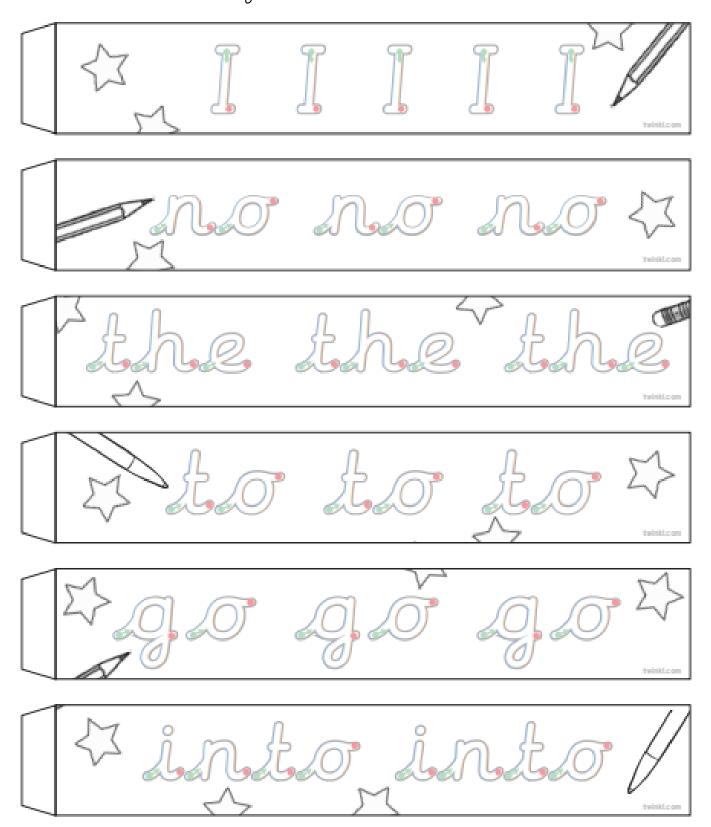
Zorg the alien has been ordering numbers. He has tried really hard but has managed to miss some numbers out.

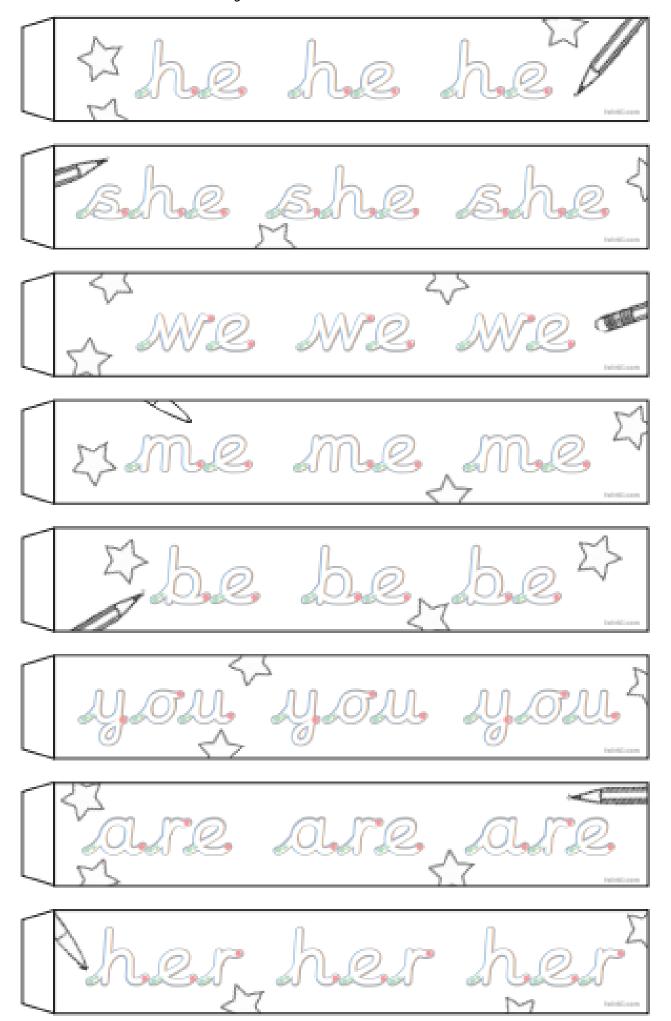
Can you help Zorg to spot where he has gone wrong? Put a circle where he has missed out a number.

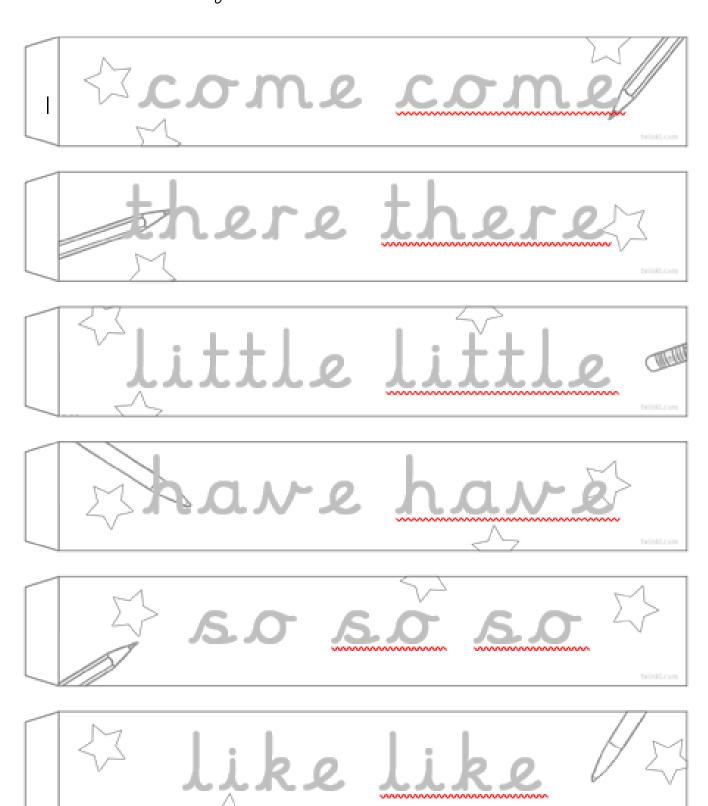



- 3. [19] [18] [17] [16] [15] [13]
- ⁴ [21] [20] [18] [17] [16] [15]

Phonics challenge 1












Can you create shadows? What do you need to make your shadows clear.? If the sun isn't out outside how could you make

shadows inside?





You could create some Peter Pan shadow stick puppets.

Matching shadows with pictures

Draw lines to match the shadows with the correct picture on the right.































