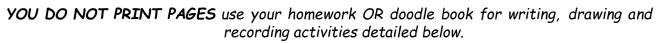



Please find todays learning tasks below.

The table below explains the tasks and you will find the resources underneath.



Year group: Reception		Date: Monday 18th May 2020	
	Challenge 1	Challenge 2	Challenge 3
English	This week we are thinking about the story of 'The three billy goats gruff' all week in English Watch 'the three billy goats gruff on YouTube —follow the link for a good version of the story. <u>https://www.youtube.com/watch?v=aiy3a1v9Q2E</u> Here is a link for an audio book too— <u>https://www.twinkl.co.uk/resource/tg-au-18-three-billy-goats-gruff- audio-book</u> Can you draw the troll from the story in your book—make it your own ideas and make him as ugly as possible ! There are also some stick puppets below for retelling the story		
Maths	Challenge 1 & Cha	allenge 2	Challenge 3
	Watch this video all about coins and their value. <u>https://www.youtube.com/watch?v=vs8F_g3MGtM</u> Have a go at using some coins at home to create your own coin rubbings, try hard to remember the name of each coin—see sheet below for ideas (there is a sheet if needed)		Watch this video all about coins and their value.
			<u>https://www.youtube.com/watch?</u> <u>v=vs8F_q3MGtM</u>
			Then find some of these coins at home and have a go at putting them in order from the smallest in value to the largest in value
			Remember—it is not based on their size!
			(there is a sheet if needed)
Phonics/ Reading	Challenge 1	Challenge 2	Challenge 3
	See the sheet below and practice writing the words I the and	See the sheet below and practice writing words onto the bridge with the sounds on the goat in them e.g Quit/ ring etc	See the sheet below and practice writing words onto the bridge with the sounds on the goat in them e.g Train/ see etc
Expressive Arts & Design	Can you build your own bridge for the goats to cross? It has got to be strong to hold the goats—if you have any small world animals at home you could test it out- see the sheet below for ideas!		

Billy Goat stick puppets to retell the story with




Challenge 1 & 2 Maths activity





Challenge 1 & 2 Maths extra sheet !



Challenge 3 maths sheet (if needed)




Ordering Coins

Cut and paste the coins below and arrange them from smallest value to largest value in the boxes.

Building Bridges ideas








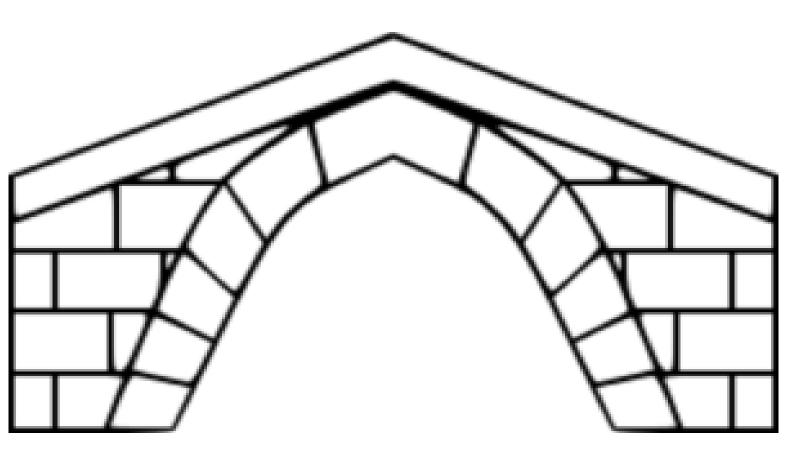




Phonics challenge 3

Can you write words with the sounds below in on the bridge—Can you fill all the blocks in? (if you can not print draw your own bridge)

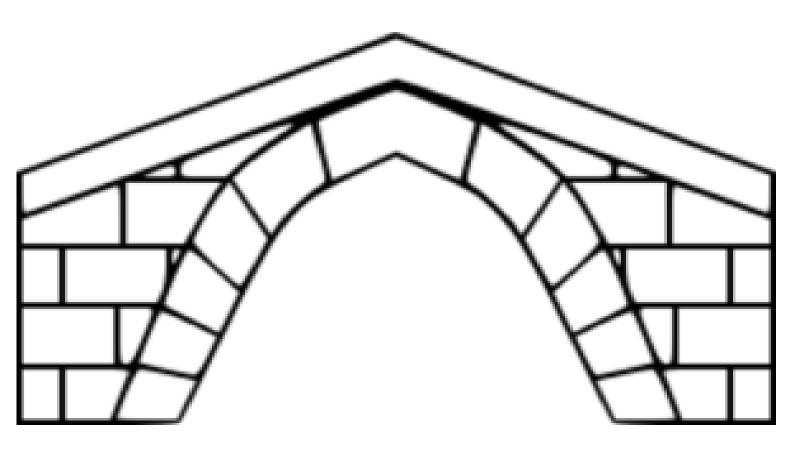




<u>Phonics challenge 2</u>


Can you write words with the sounds below in onto the bridge—Can you fill all the blocks in? (if you can not print draw your own bridge)





Phonics challenge 1

Can you write the tricky words below onto the bridge—Can you fill all the blocks in? (if you can not print draw your own bridge)



I the and

